# FINANCIAL REPORT

In Fiscal Year 2012, the University received a 3 percent structural adjustment in its instate tuition rate that allowed it to make limited strategic investments in its operating budget. While an overwhelming amount of the funds went to institutional-based financial aid, some funds were allocated to graduate and student research initiatives and other funds were used for campus safety initiatives.

As already noted in this report, the University was able to maintain its busy schedule with capital projects. With the openings of both the new Perdue Hall and Sea Gull Square, the campus' landscape has transformed. The University continued making progress on renovating its residence halls and worked with various local agencies to improve pedestrian safety around campus.



### University Financial Report Fiscal Year 2012

Revenues	FYE 6/30/12
Tuition & Fees	\$47,792,763
State Appropriation	39,596,615
Government Grants & Contracts	3,985,773
Private Gifts, Endowment Income Non-governmental Grants & Contracts	
	1,221,087
Sales & Services of Educational Departments	255,319
Other Income	6,046,566
Auxiliary Services	48,487,721
Total Current Fund Revenue	\$147,385,844

### **Expenditures**

In

### **Education & General:**

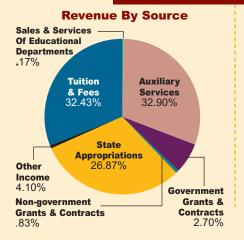
uotunon & ocherui.	
Instruction	\$45,750,869
Research	746,734
Public Service	5,518,945
Academic Support	8,443,474
Student Services	5,261,066
Institutional Support	13,851,840
Operation & Maintenance of Plant	20,467,009
Scholarships & Fellowships	115,830
uxiliary Enterprises	34,973,758
nterest on Indebtedness	3,716,751
otal Expenditures	\$138,846,276
lot Ingrance in Fund Palance	

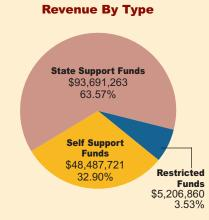
## Net Increase in Fund Balance Over Previous Year.....

Please Note: The financial information displayed is based on the University's submission to the University System of Maryland (USM) and is published prior to either the USM's or the external auditor's final review. As such, any subsequent changes that may have been requested and/or made are not reflected.

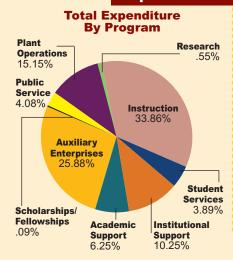
.\$8,539,568

### **Revenue Distribution FY 2012**





### **Expenditure Summary FY 2012**



### State Support Expenditure By Program Student Academic Services Support 5.25% 8.43% Institutional **Support** 13.83% **Plant** . 20.449 Instruction 45.67% **Public** Service Research 5.51% Scholarships/ Fellowships



### **Academic Programs**

### **CHARLES R. & MARTHA N. FULTON SCHOOL OF LIBERAL ARTS**

### **Undergraduate Departments**/ Majors

- Art
- Art
- Fine Art
- Communication Arts
- Conflict Analysis and Dispute Resolution
- English
- English
- ESOL/K-12 Certification
- **Environmental Studies**
- History
- Interdisciplinary Studies
- Modern Languages and Intercultural Studies
  - French
- Spanish
- Music
- Philosophy
- Political Science
  - Political Science
  - International Studies
- Psychology
- Sociology
- Theatre and Dance
- Theatre

### **Graduate Degrees**

- Master of Arts (M.A.)
  - Conflict Analysis and Dispute Resolution
  - English
  - History

### **RICHARD A. HENSON SCHOOL** OF SCIENCE & TECHNOLOGY

### **Undergraduate Departments**/ **Majors**

- Biology
- Biology
- Biology/Environmental Marine Science
- Chemistry
- Geography and Geosciences
- Geography
- Earth Science
- Health Sciences
  - Medical Laboratory Science
- Respiratory Therapy
- Mathematics and
- Computer Science - Computer Science
- Mathematics
- Nursina
- Physics

### **Graduate Degrees**

- Master of Science (M.S.)
- Applied Biology
- Applied Health Physiology
- GIS Management
- Nursing
- Mathematics Education
- Doctor of Nursing Practice (D.N.P.)

### FRANKLIN P. PERDUE SCHOOL OF BUSINESS

### **Undergraduate Departments**/ Majors

- Accounting and Legal Studies
- Accounting
- Economics and Finance
- Economics
- Finance
- Information and Decision Sciences
- Information Systems
- Management and Marketing
- Business Administration
- Management
- Marketing

### **Graduate Degree**


Master of Business Administration (M.B.A.)

### SAMUEL W. & MARILYN C. SEIDEL SCHOOL **OF EDUCATION & PROFESSIONAL STUDIES Undergraduate Departments**/ Majors

- **Education Specialties**
- Secondary Teaching Licensure
- Health and Sport Sciences
- Athletic Training
- Exercise Science
- Health Education
- Physical Education
- Social Work
- Teacher Education
- Early Childhood Education
- Elementary Education

### **Graduate Degrees**

- Master of Arts in Teaching (M.A.T.)
- Master of Education (M.Ed.)
- Curriculum and Instruction
- Educational Leadership - Reading Specialist
- Master of Social Work (M.S.W.)



## **SU's Leadership**

- President: Dr. Janet Dudley-Eshbach
- Provost and Senior Vice President of Academic Affairs: Dr. Diane D. Allen
- Vice President of Administration and Finance: Betty P. Crockett
- Vice President of Advancement and External Affairs: T. Greg Prince
- Vice President of Student Affairs: Dr. Dane R. Foust
- President's Chief of Staff: Amy S. Hasson
- Dean of Fulton School of Liberal Arts: Dr. Maarten L. Pereboom
- Dean of Henson School of Science and Technology: Dr. Karen L. Olmstead
- Dean of Perdue School of Business: Dr. Bob G. Wood
- Interim Dean of Seidel School of Education and Professional Studies: Dr. Carol A.Wood
- Dean of Graduate Studies and Research: Dr. Clifton P. Griffin
- Dean of Libraries and Instructional Resources: Dr. Beatriz B. Hardy
- Faculty Senate President: Dr. J. Craig Clarke
- Graduate Student Council President: Julia Glanz
- Staff Senate President: John N. Hickman
- Student Government Association President: Katherine Moonev
- University Governance Consortium Chair: Dr. Elizabeth H. Curtin

### STATE OF MARYLAND

Governor: Martin O'Malley Lt. Governor: Anthony G. Brown Maryland Higher Education Commission Secretary: Dr. Danette Gerald Howard

### **UNIVERSITY SYSTEM OF MARYLAND**

Dr. William E. Kirwan, Chancellor

### **BOARD OF REGENTS 2012**

James L. Shea, Chair Gary L. Attman Norman R. Augustine Patricia S. Florestano Louise Michaux Gonzales Linda R. Gooden Barry P. Gossett Earl F. Hance, ex officio Steven Hershkowitz,

Student Regent Orlan M. Johnson The Honorable Francis X. Kelly Jr.

David W. Kinkopf

The Honorable C. Thomas McMillen Dr. Frank M. Reid III Thomas G. Slater, Esq.

Paul L. Vance John L. Young, M.D.



### Mission

Salisbury University is a premier comprehensive Maryland public university, offering excellent, affordable education in undergraduate liberal arts, sciences, pre-professional and professional programs, including education, nursing, social work and business, and a limited number of applied graduate programs. SU's highest purpose is to empower its students with the knowledge, skills and core values that contribute to active citizenship, gainful employment and lifelong learning in a democratic society and interdependent world.

Salisbury University cultivates and sustains a superior learning community where students, faculty and staff engage one another as teachers, scholars and learners, and where a commitment to excellence and an openness to a broad array of ideas and perspectives are central to all aspects of University life. SU's learning community is student-centered; thus, students and faculty interact in small classroom settings, faculty serve as academic advisors and virtually every student has an opportunity to undertake research with a faculty mentor. SU fosters an environment where individuals make choices that lead to a more successful development of social, physical, occupational, emotional and intellectual well-being.

The University recruits exceptional and diverse faculty, staff, and undergraduate and graduate students from across Maryland, the United States and around the world, supporting all members of the University community as they work together to achieve the institution's goals and vision. Believing that learning and service are vital components of civic life, Salisbury University actively contributes to the local Eastern Shore community and the educational, economic, cultural and social needs of the state and nation.

Salisbury University has a strong institutional commitment to diversity and is an Equal Opportunity/Affirmative Action employer, providing equal employment and educational opportunities to all those qualified, without regard to race, color, religion, national origin, sex, age, marital status, disability or sexual orientation.